AUTOMATION PROJECT SOLUTIONS

A Midwest Engineering Services Provider

- Factory Automation & Controls
- Lean Manufacturing
- Technical Problem Solving
- Professional Training Services

EZ PIT DOWNDRAFT SPRAY BOOTH

RTT's EZ Pit Downdraft spray booths are designed to produce a highquality finish in an extremely efficient manner. The booths are widely used in automotive applications. Through a filtered booth ceiling the booth intakes fresh air from the cleaner upper levels of the shop. The filtered air is drawn down and away from the product through exhaust filters in the pit located in the floor. This provides efficient overspray control that reduces prep time and also provides a much healthier workplace environment. An optional pre-filtered plenum for additional intake air filtration is also available. The downdraft design allows for easy pressurization with the addition of an intake plenum with fan or a heated air make up unit. The EZ Pit Downdraft booths are offered in solid back or drive through configurations as well as pressurized, nonpressurized and pre-filtered.

RTT's booths are easy to install and simple to maintain. The quality and workmanship of RTT spray booths allow us to offer a 5-year warranty when using high performance W-Series RP Arrestor exhaust filters manufactured by RTT.



Features

- RTT booths are constructed from heavy duty 18-gauge, prime quality galvanized steel and engineered with corresponding support structure.
- All panels and support members are laser cut and precision formed for consistent fit allowing for easy nut and bolt assembly.
- Doors are field hung on slotted hinges to facilitate adjustment on two axis' to compensate for field conditions. Our standard 36" wide personnel door is constructed with a square tube frame and covered with 18-gauge galvanized steel and includes an observation window.
- RTT booths ship with industry leading E-Light LED lighting which provides lower energy usage, exceptionally longer life, truer color rendering, reduced maintenance costs and includes a 5-year warranty.
- LED lighting is constructed of 22-gauge steel which is powder coated white, and available in 4000 and 8000 lumen models. E-Lights are ETL listed for US and Canada with Class 1 Division 2, Group A, B, C, D and Class 2 division 2, Group F and G ratings.
- High efficiency W-Series RP Paint Arrestor blanket media ships with every booth for extended life, increased depth loading and holding capacity. The blanket filters are secured in place with RTT FilterLoc technology which provides a tighter seal to the booth eliminating overspray bypass while providing quick and easy filter change outs.
- All RTT booths utilize efficient and quality brand-name tubeaxial fans and motors.
- Air solenoid valve Interlocked to the exhaust fan and air supply for the spray application equipment is also included.
- RTT booths meet and/or exceed quality performance standards and all applicable OSHA and NFPA regulations

Options

- Air replacement units and intake chambers can be added
- Pre-filtered plenum for additional intake air filtration
- Durable powder coated white option available
- Roll-up, bi-fold or tri-fold doors
- Control panel and other electrical components can be purchased separately
- Exhaust ductwork
- Solid back, drive through, and reverse flow designs
- Booth extensions with or without lights

Contact Information

Phone: 715-220-7601 E-mail: Info@APSfoSite.com





Optional UL & ETL listed control panel

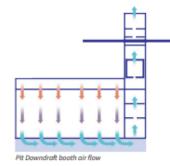
Windowed personnel access doors





Industry-leading LED lighting with 5-year warranty

5/16" bolts with serrated lock nut



Primary Business Address 3132 Louis Ave. Ste 202 Eau Claire, WI 54703



A Midwest Engineering Services Provider

- Factory Automation & Controls
 - Lean Manufacturing
- Technical Problem Solving
- Professional Training Services

EZ PIT DOWNDRAFT SPRAY BOOTH

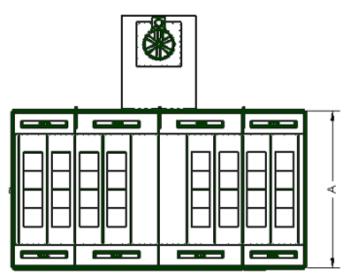
Selecting a Booth Size

RTT can design and build booths in a variety of sizes and configurations. Although our team can engineer custom sizes to fit your needs, below are standard sizes that are pre-engineered and available for quick shipment.

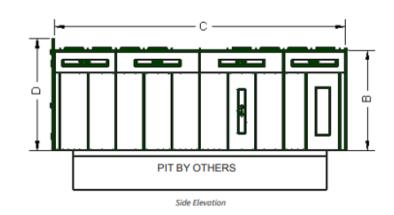
| Model Number | Interior Dimensions | | | Exterior Dimensions | | | Access | Clear Door Opening | | | | Qty. | Air Flow | Fan Spec. | | Filters |
|---------------------|---------------------|--------|--------|---------------------|--------|--------|--------|--------------------|----------|-----|-------|--------|----------|-----------|-----|---------|
| | Width | Height | Length | Width | Height | Length | | Width | Height | Qty | Туре | Lights | SCFM | Dia. | HP | Int. |
| EPD-14-09-26-N-SB-S | 14'-0" | 9'-0" | 26'-0" | 14'-10.5" | 10'-0" | 26'-4" | 1 | 9'-4" | 8'-10.5" | 1 | Solid | 10 | 12,740 | 30" | 5HP | 32 |
| Reference Key | A | В | с | | D | | | E | F | | | | | | | |

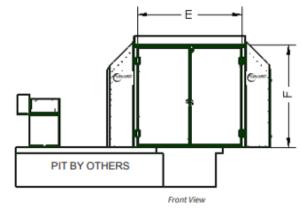
Alternative Configuration: Drive Through (DT) Alternative Options: Pressurized (P) Pre-Filtered (PF) Standard length sizing is illustrated above

.



PLan View





Contact Information Phone: 715-220-7601 E-mail: Info@APSfoSite.com Primary Business Address 3132 Louis Ave. Ste 202 Eau Claire, WI 54703